

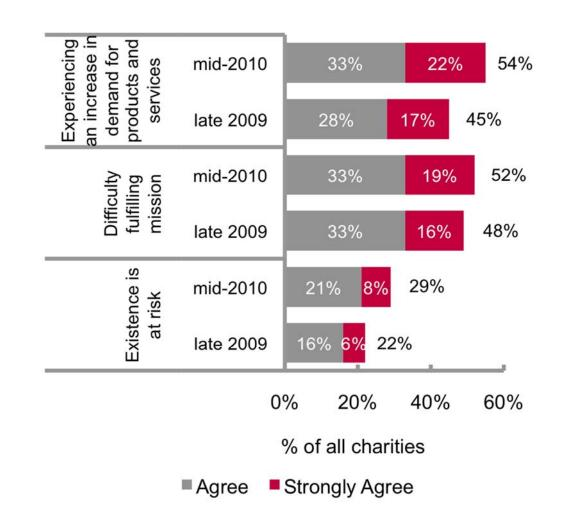
# Imagine Canada's Sector Monitor

August, 2010

Highlights from the Sector Monitor, Vol.1, No.2

Over half of organizations face challenges carrying out their mission and more than one-quarter are at risk.

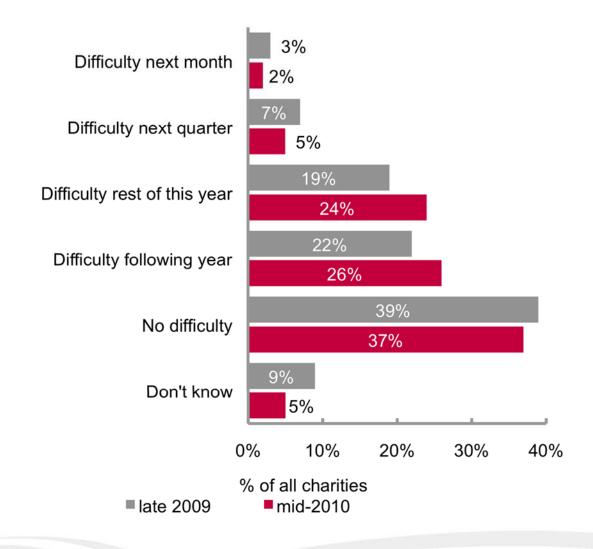
More charities are reporting increased demand and/or that their existence is at risk.





Most organizations forecast difficulty covering expenses at some point in the next two years.

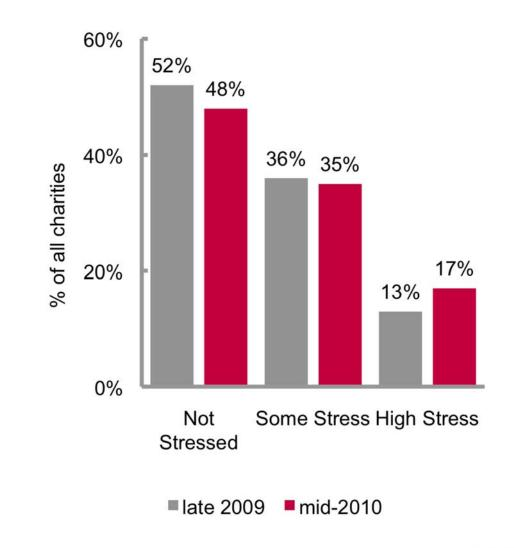
More organizations are forecasting difficulty covering expenses over the medium- to long-term.



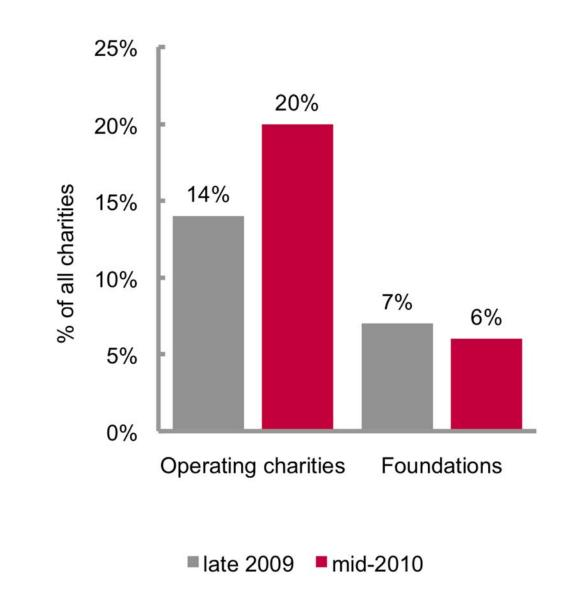


The percentage of charities under high stress has increased to 17%, from 13% in late 2009.

## More charities are experiencing high levels of stress.

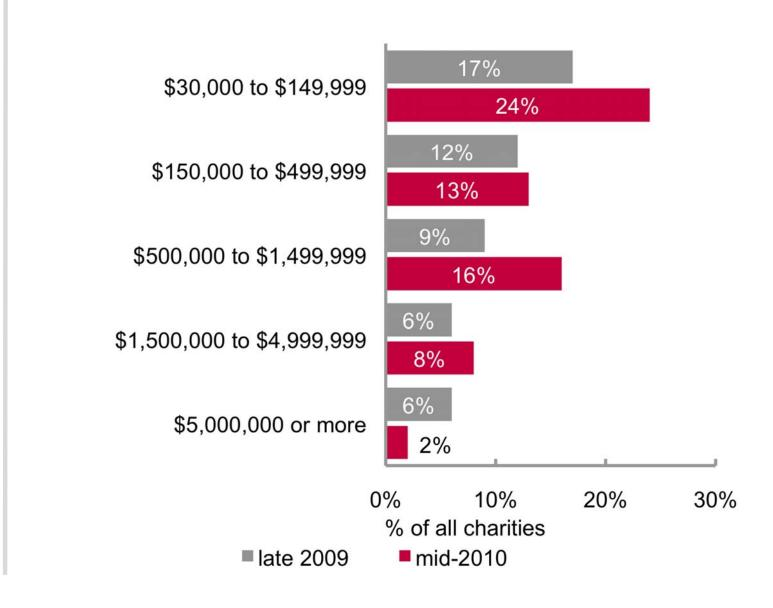






The percentage of operating charities under high stress has increased.

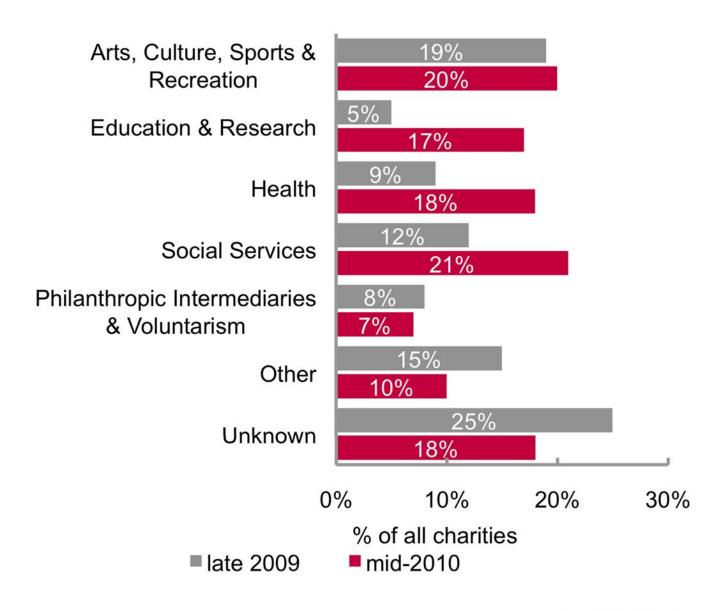




More charities with revenues between \$500 thousand and \$1.5 million and fewer charities with annual revenues of \$5 million or more are under high stress.

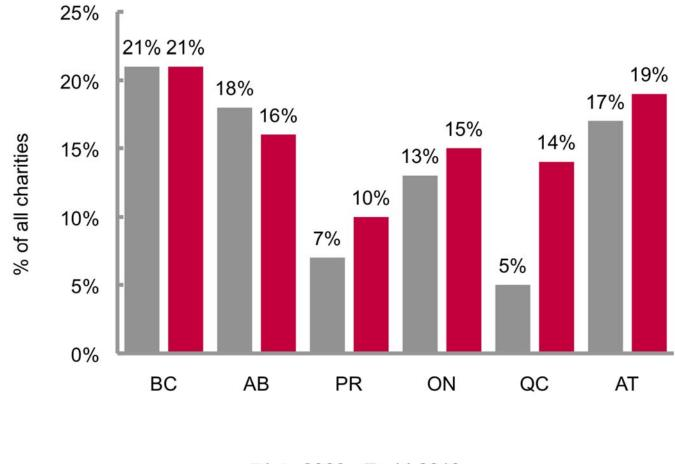


More charities working in the areas of Education & Research and Social Services are under high stress.





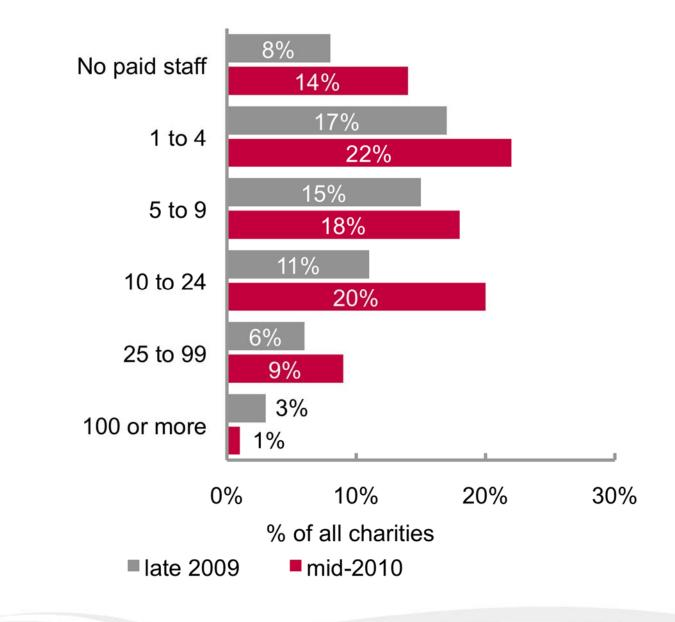
The percentages of organizations under high stress have remained consistent or increased in almost all regions.





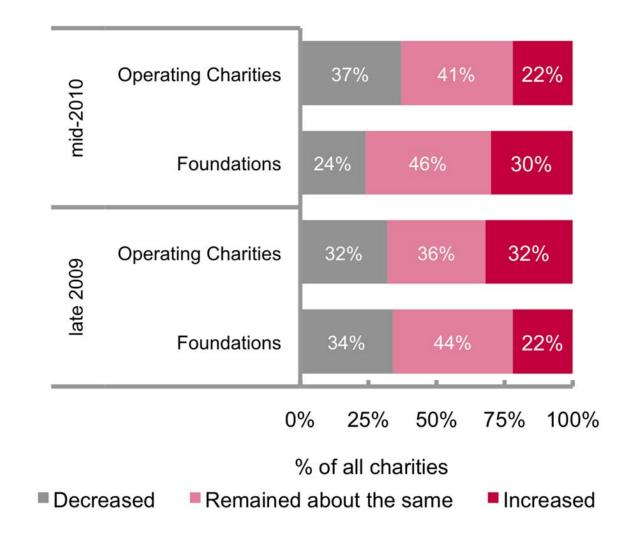


The percentage of charities with 10 to 24 paid staff under high stress has increased.





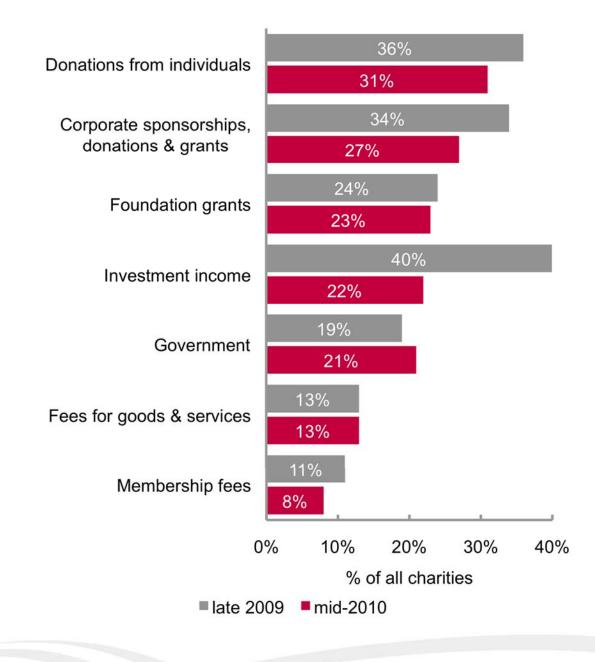
Revenues are stagnating or dropping slightly.



The percentage of operating charities reporting increased revenues has dropped.



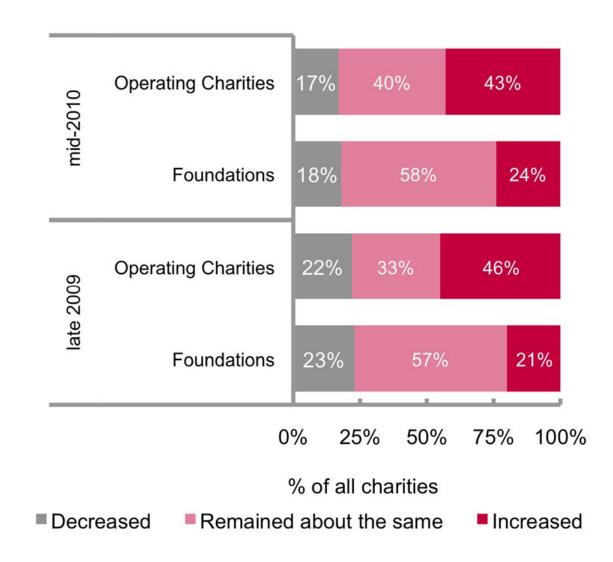
The percentages of organizations reporting decreases in corporate support and investment income have dropped.





The percentage of operating charities reporting that expenditures have remained about the same has climbed.

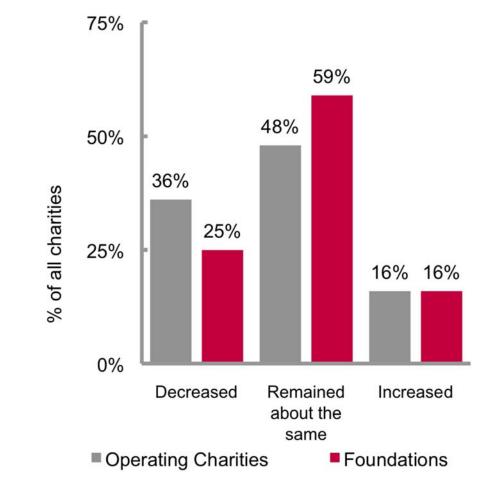
#### Expenditures are largely unchanged.





Figures for change in the amount of cash on hand have remained essentially unchanged from 2009.

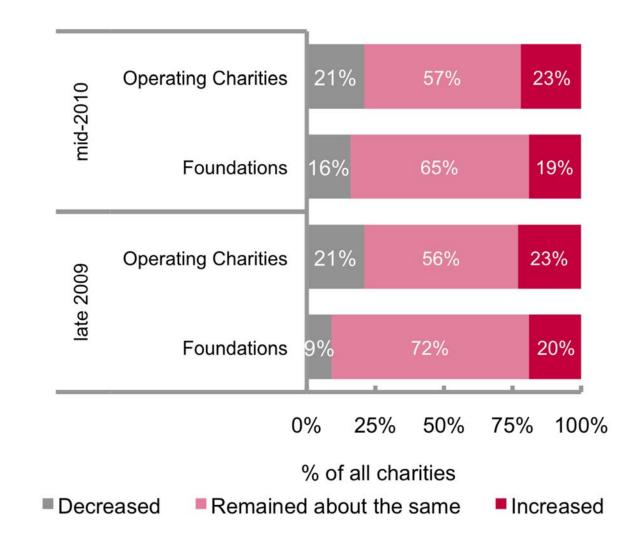
Organizations are most likely to report that the amount of cash they have on hand has remained the same or decreased.





Percentages of charities reporting change in paid staff size are essentially unchanged.

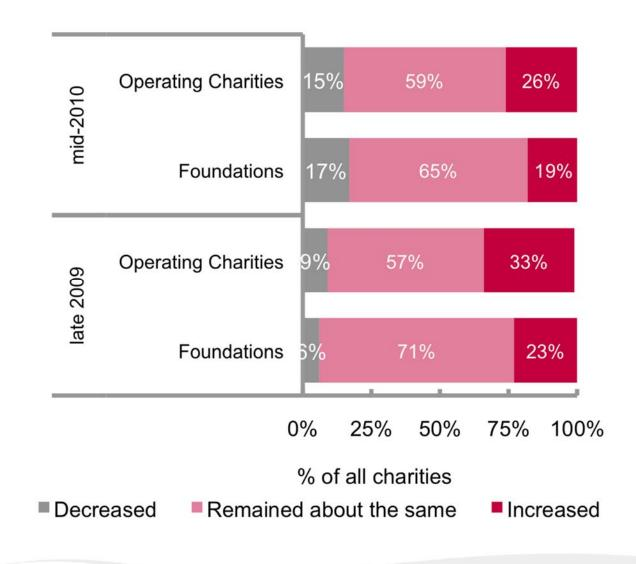
## Paid staff change picture remains largely stable.





The percentage of operating charities reporting decreases in the number of volunteers has climbed.

## Volunteer change picture has deteriorated slightly.

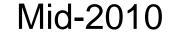


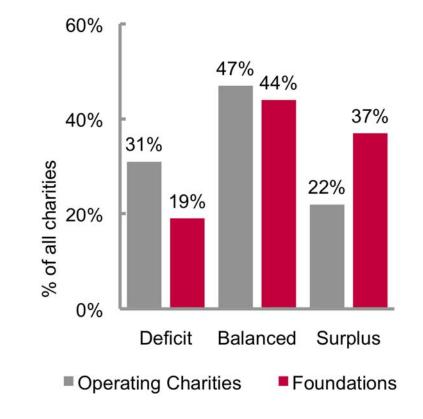


Budgetary forecasts for the end of 2010 are essentially unchanged from those previously made for the end of 2009.

60% 40% 30% 30% 30% 20% 0% Deficit Balanced Surplus •Operating Charities

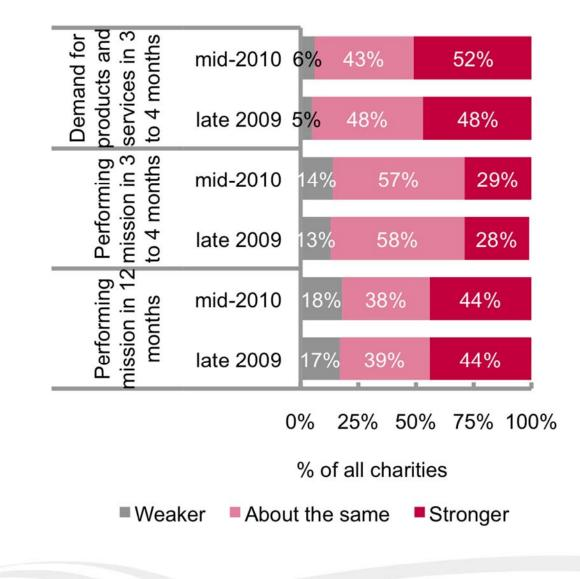
Late 2009





Imagine

Overall, levels of confidence are essentially unchanged from 2009. In spite of challenges, the level of confidence in the future remains high.





Imagine Canada's programs that support the sector include:

CANADIAN DIRECTORY TO FOUNDATIONS & CORPORATIONS

\$1 billion in available funding.





Essential tax information for Canada's charities.



Governance and financial accountability.



#### Insurance & Liability RESOURCE CENTRE for Nonprofits

Risk management support for the sector.





#### **Acknowledgements**

We would like to acknowledge the generous financial support of the Muttart Foundation and the Government of Canada's Social Development Partnerships Program. The opinions and interpretations in this report are those of the authors and do not necessarily reflect those of the Government of Canada.

#### **About Imagine Canada**

Imagine Canada is a national charitable organization whose cause is Canada's charities and nonprofits. We reinforce the sector's collective voice, act as a forum and meeting place and create an enabling environment in which organizations contribute to building stronger communities.

Imagine Canada Toronto	Imag
2 Carlton Street	1705
Suite 600	Ottaw
Toronto, Ontario M5B 1J3	K1P 5
Tel.: (416) 597-2293	Tel.: (
Toll free: 10800-263-1178	

Imagine Canada Ottawa 1705 – 130 Albert Street Ottawa, Ontario K1P 5G4 Tel.: (613) 238-7555 Imagine Canada Calgary 1800 – 855 2<sup>nd</sup> St. SW, East Tower, Bankers Hall Calgary, Alberta T2P 2S5 Tel.: (403) 645-3086

©2010, Imagine Canada This presentation is licensed under a <u>Creative</u> <u>Commons Attribution-Noncommercial-No Derivative Works 2.5 Canada License</u>. Please contact the copyright holder if you would like permission to use these resources in a manner which is not covered under the current license.

